# Mass Transfer of High Concentration Ozone With High Efficiency Injectors and Degassing Separators

Presented at:

International Ozone Association Pan American Group 1995 Annual Conference

Cambridge, Massachusetts November 13, 1995

#### **COURTESY OF:**

Absolute Systems Inc, Edmonton AB Canada, T5S 1K8, 780 486 3761

# MASS TRANSFER OF HIGH CONCENTRATION OZONE WITH HIGH EFFICIENCY INJECTORS AND DEGASSING SEPARATORS

Angelo L. Mazzei, R. Michael Meyer <u>Mazzei Injector Corporation</u> Bakersfield, California USA

> L. Joseph Bollyky, Ph.D. <u>Bollyky Associates Inc.</u> <u>Stamford, Connecticut USA</u>

#### ABSTRACT

High efficiency venturi injectors are commonly used for the mass transfer of various gases into water for a variety of treatment applications. The purpose of this study is to examine the most effective range of operating parameters utilizing high efficiency  $MAZZEI^{(B)}$  Injectors for the mass transfer of high concentration ozone (4% to 14%). The objective is to obtain maximum ozone mass transfer efficiency under the conditions of high ozone concentrations, and various gas to water flow ratios, and increased water pressure. The degassing separators facilitate the removal of off gases from the water after the mass transfer process. The mass transfer of ozone with high efficiency injectors and degassing separators is called the GDTI process. It can be utilized effectively in both the side stream and in the full stream ozone treatment of water..

This

paper focuses on the effects of various operating parameters on ozone mass transfer efficiency under various operating conditions. These data can be used for the selecting of optimum operating conditions for various water treatment applications.

#### **INTRODUCTION:**

USEPA has set standards for drinking water treatment known as the Surface Water Treatment Rule (SWTR)<sup>1</sup> and the proposed Enhanced Surface Water Treatment Rule (ESWTR)<sup>1</sup>. Among the factors addressed by these regulations are Maximum Contamination Levels (MCLs) for contaminants such as <u>Volatile Organic Compounds (VOCs)</u>, <u>Pesticides</u>, and <u>Disinfection By Products (DBPs)</u> which result from the reaction of chlorine with dissolved organic matter<sup>1,2</sup>.

Microorganisms such as coliforms, Legionella and Girardia are regulated<sup>1</sup>, and the ESWTR proposes the regulation of Cryptosporidium as well. Girardia and Cryptosporidium both form cysts which are very resistant to conventional disinfectants such as chlorine. Ozone has proven to be much more effective against the cystacious forms of these organisms<sup>3</sup>. However, the regulations dictate higher CT (Concentration x Contact Time) values for the disinfection of these

organisms<sup>4</sup>. Furthermore, the discontinuation of prechlorination under the D/DBP rule would also eliminate the corresponding CT credit for disinfection of these organisms<sup>5</sup>.

In addition, water purveyors are forced increasingly to use lower quality raw water that requires much more extensive treatment in order to provide high quality drinking water. Hydrogen sulfide (H<sub>2</sub>S) is one of the more common contaminants encountered in certain parts of the country, eg Florida. Ozone is a very effective oxidizer of H<sub>2</sub>S. The ozone generated by oxygen fed ozone generators have proven to be effective for H<sub>2</sub>S removal at ozone/H<sub>2</sub>S weight ratios as low as 2/1 compared to 3/1 when the ozone is generated by air fed units<sup>6</sup>. Ozone dose requirements are very predictable even at relatively low hydrogen sulfide concentrations.

Due to their low oxygen feed and minimum maintenance requirements, the high ozone concentration (4-14% by weight), oxygen fed ozone generators are being readily accepted for a variety of water treatment applications. These high concentration ozone generators allow the dissolution of large amounts of ozone to produce a high dissolved ozone concentration (15 mg/l)<sup>7</sup>. Such high dissolved ozone concentrations are readily useful and effective for side stream ozonation. Many other industries such as aquaculture and waste water treatment are finding high concentration ozone to be economically advantageous for various reasons.

In order to fully exploit the advantages of high concentration ozone generators it is important that an effective process with high mass transfer efficiency be employed for the transfer of ozone from the gas phase into the water . The commercially available Mazzei Injector Corp. equipment for the <u>GAS-DEGAS TREATMENT</u> or <u>GDTD</u> Process, consists of a high efficiency venturi injector, a degassing separator and an auxiliary off-gas discharge valve. When the GDTI process is used for ozone mass transfer, the bulk of the ozone is dissolved in the injector and immediately downstream in the pipe. The undissolved gases are separated in the degassing separator and removed through the off-gas discharge valve. This process produces a stream of water containing a high concentration of dissolved ozone free of entrained gases. The contact time requirements are very short, on the order of 10-120 seconds depending on the operating parameters.

The study covered by this report was carried out to determine the mass transfer efficiency of the GDTI process using high concentration ozone under various operating conditions. The data generated by this study demonstrated the utility and operational flexibility of the GDTI process for ozone mass transfer. The effects of the most important operating parameters for ozone mass transfer efficiency were identified and evaluated.

#### **Background Information:**

The driving force for mass transfer is the difference between the solubility and the already dissolved ozone concentration. The solubility is increased by increasing the pressure<sup>8</sup>. The solubility of a gas in water can be described by Henry's law. Henry's law states that the solubility of a gas is very nearly directly proportional to its partial pressure in the gas phase<sup>9,10</sup>. Strictly speaking this law applies only to gases that do not undergo chemical reaction with water during

the mass transfer. Dalton's law states that the partial pressure of a gas is equivalent to its volumetric concentration in the gas phase multiplied by the absolute pressure of the system<sup>9,10</sup>. One form of Henry's law that expresses dissolved gas concentration in units of mg/l is as follows<sup>10</sup>:

## $C_s = B \times M \times P_D$

$C_s$ = Dissolved Gas Concentration, mg/l	$\mathbf{M} = \text{Gas Phase Density, mg/l}$
$\mathbf{B}$ = Bunsen Absorption Coefficient	$\mathbf{P}_{\mathbf{D}}$ = Partial Pressure In Atmospheres

A number of parameters influence the solubility of ozone in water. They are: temperature, pH, ionic strength and the decomposition of ozone in the gas and liquid phases. Much research has been done to determine the Bunsen absorption coefficient for ozone under various conditions<sup>10</sup>. The curve on **Figure 1** is an average of published data of the Bunsen absorption coefficient for ozone versus temperature<sup>10</sup>. **Figures 2 and 3** illustrate the effect of partial pressure and total pressure on the calculated ozone solubility<sup>11</sup>. It can be seen that increasing both partial and total pressure, increases the calculated ozone solubility dramatically.

Mass transfer efficiency (TE) can be calculated as follows:

 $TE = ((Ozone In - Ozone Out)/Ozone In) \times 100$ 

When the amount of gas entering the system is about the same as the amount leaving the TE can be calculated as follows:

TE = ((Ozone Conc. In - Ozone Conc. Out)/Ozone Conc. In) x 100

The ozone dose is calculated as : Ozone Dosage = Ozone In - Ozone Out **Experimental Procedure:** 

The experimental set up for this study is shown in **Figure 4**. The experiments were carried out in the laboratory and pilot plant facilities of Bollyky Associates Inc. of Stamford CT.

The injector was a Mazzei Injector Corp. Model 584. The Laval-Mazzei degassing separator was a Model DS-100-SS-AP and the off-gas discharge valve was a Mazzei Model DRV-48-S. The ozone generator was an Emery Trailigaz Model SORBIOS unit fed by bottled dry oxygen.

The dissolved ozone monitors were Anseros Model OZOMAT MP, In USA Model AFX Model W1 and Rosemont Model 1054AOZ. They were calibrated by using the Indigo-Trisulfonate method of Bader and Hoigne<sup>12</sup>. The gas phase monitors were PCI Ozone Corp. UV type monitors Model HC, LC units. The water was Stamford, CT city water directly from the tap. Water quality was monitored before and after ozone treatment. Typical water quality data are

shown in Table 1.

The experiments were carried under continuous flow conditions in the system shown in **Figure 4**. During each test run the system was operated and monitored continuously until equilibrium was reached. Typically, it took about 25 minutes to reach equilibrium. The effect of detention time was evaluated by varying the residence time in the system. This objective was accomplished by operating with or with out various combinations of 1.5 or 8 gallon up-flow holding tanks.

Mass transfer efficiency (TE) was calculated from the amount of ozone in the feed gas and in the off-gas. Gas flow measurements indicated a good material balance between the feed gas and captured off-gas. Therefore TE was calculated as follows:

#### $TE_{off-gas} = 100 X \{1 - (Ozone Out / Ozone In)\}$

The operating parameters were evaluated in the ranges indicated below:

Gas/Liquid Volumetric Ratio (Vg/V	l): 0.023-0.364
Injector Discharge Pressure :	10-38 PSIG
Ozone Feed :	2.1-20.4 mg/l
Ozone Gas Phase Concentration :	4.2-14.4% wt.
Detention Time :	10-120 seconds

# <u>The Effect Of Ozone Concentration And Gas/Liquid Ratio</u> <u>On Mass Transfer Efficiency:</u>

The ozone concentration has a powerful effect on the mass transfer efficiency. In addition the Volumetric Gas/Liquid ratio (Vg/Vl) affects ozone mass transfer efficiency also. The high ozone concentration facilitates low Vg/Vl ratios. The ozone concentration and Vg/Vl ratio are not independent parameters. In fact. the effect of ozone concentration cannot be separated from the effect of Vg/Vl in our experiments. This fact is demonstrated by Figures 5, 6 and 7. The significance of low Vg/Vl ratios is underlined by the observation that a finer dispersion of bubbles is produced under those conditions in our experiments. The smaller bubbles produce a greater interfacial surface area for mass transfer. The agitation created by the injector aggressively promotes continuous renewal of the gas and liquid phases at the gas/liquid interface.

The Figures 5, 6 and 7 demonstrate the improvement in mass transfer efficiency that can be realized with the high concentration ozone. The higher TE is of course the function of higher gas phase ozone concentration (higher partial pressure) and lower Vg/Vl ratio.

The above figures also demonstrate the lower mass transfer efficiency obtained at high

ozone concentration when the applied ozone dosage is high. At a 5 mg/l applied ozone dosage (dissolved concentration 3.6 mg/l) a mass transfer efficiency greater than 95% was achieved. In comparison to that at a 14-16 mg/l applied dosage (dissolved ozone concentration 11.2 mg/l), the mass transfer efficiency was approximately 90%. The reason for this reduced transfer efficiency at the higher applied ozone dose is that the dissolved concentration is approaching the solubility of ozone.

#### The Effect Of Injector Discharge Pressure On Mass Transfer Efficiency

The effect of injector discharge pressure on mass transfer efficiency was measured while operating at a set ozone gas concentration of 10% wt, applied high ozone dosage of 15 mg/l and Vg/Vl ratio of 0.1. The data in **Figure 8** indicate mass transfer efficiencies in the range of 88% to 95% with injector outlet pressures in the range of 25-34 PSIG.

Transfer efficiencies as high as 99% were measured for many test runs with injector outlet pressures between 25-35 PSIG with ozone dosages of 3-5 mg/l.

## The Effect Of Gas/Liquid Ratio (Vg/VI) On Mass Transfer Efficiency:

The data in **Figure 9** indicate the effect of Vg/Vl ratio as well as injector outlet pressure on transfer efficiency. The effect of increased injector outlet pressure from 10-25 PSIG resulted in increased transfer efficiency from 89% to 91% at a Vg/Vl ratio of 0.1 and 91% to 94% at a Vg/Vl ratio of 0.07.

# The Effect of Detention Time On Mass Transfer Efficiency:

**Figure 10** illustrates the effect of detention time on mass transfer efficiency at an applied dose rate of 15-18 mg/l, a Vg/Vl ratio of 0.1 and injector outlet pressure of 25 PSIG. The data in **Figure 10** indicate that the transfer efficiency of 88% can be achieved with a detention time of just 12 seconds. However, transfer efficiency increased to 95% with 55 seconds of detention time and 97% at 114 seconds detention time.

This ability to achieve very high transfer efficiencies with very short detention times even at a very high applied dosage makes this process eminently suitable for side stream ozonation.

## The Effect Of Ozone Feed On Mass Transfer Efficiency:

Ozone feed is the amount of ozone introduced into the system. The ozone dose or dosage is defined as the ozone feed less the amount of ozone lost as off-gas from the system. The ozone feed and Vg/Vl ratio can not be varied independently in our experiments if a constant ozone concentration is maintained in the ozone feed.

**Figure 11** demonstrates the effect of ozone feed on transfer efficiency under the conditions of 12% ozone concentration. The data in **Figure 11** indicate that the mass transfer efficiency ranged from nearly 100% with the 2 mg/l feed to 94-95% with the 20 mg/l feed.

#### **Dissolved Ozone Concentrations:**

Dissolved ozone concentration in the effluent from the ozone contactor is a very important process parameter, especially for side stream ozonation. Dissolved ozone concentrations measured during these experiments varied through a broad range depending on the operating conditions of the test.

Measured dissolved ozone concentrations varied in the range of 2.3-15.6 mg/l depending on operating conditions. The effect of the individual operating parameters on dissolved ozone concentration closely paralleled their effect on mass transfer efficiency.

**Figure 10** demonstrates the positive effect of longer detention time. When it is increased from 12 to 55 seconds, the transfer efficiency and the dissolved ozone concentration increased substantially from 88% to 97% and from 10.2 to 12.1 mg/l respectively.

#### **Conclusions:**

High (85 - 99%) mass transfer efficiencies can be achieved readily even at high ozone dosages, (3 - 15 mg/l) when high concentration ozone (10 - 14% wt) is used for the mass transfer in the GDTI process. The operating parameters shown to be most important for the high transfer efficiency include: ozone concentration, applied ozone dosage, injector discharge pressure and detention time.

The combination of the GDTI process and high concentration ozonegenerators provide a very viable and effective means for producing high dissolved ozone concentration in water streams. The very low entrained gas content resulting from off gas removal facilitates the use of ozone for a wide variety of treatment processes. This combination is particularly suitable for side stream ozonation.

The results of this study identify the parameters for optimum operation of the GDTI process in combination with high concentration ozone generators. The design of any system requires the careful consideration of many factors in order to produce an efficient operating system. The most important factors to be considered for high mass transfer efficiency are:

• Ozone concentration and applied dosage. High ozone concentration facilitates high ozone solubility, and this high solubility is the driving force for ozone mass transfer. When a high applied ozone dose is used the dissolved ozone concentration becomes high and begins to limit the mass transfer. Even though it is easier to achieve higher mass transfer at lower doses, mass transfer efficiencies of about 90% can be achieved at applied ozone doses as high

as 10-14 mg/l utilizing high concentration (14%) ozone generators.

- **Injector Discharge Pressure:** Similarly, the higher injector discharge pressure increases the solubility of ozone. An injector outlet pressure of 25-30 PSIG will facilitate mass transfer efficiencies greater than 95% depending on the other factors involved. However, injector outlet pressures as low as 10 PSIG can provide very adequate transfer efficiencies under some conditions while at the same time utilizing less energy for pumping. Injector outlet pressures greater that 30 psig will often result in very high, 95% or greater, transfer efficiencies, but, at the expense of high energy use for pumping.
- **Detention Time:** Detention times as low as 12 seconds can provide excellent mass transfer efficiency (> 95%) depending on the other factors involved. If possible, a detention time of one minute or greater can provide incrementally better transfer efficiency.
- <u>Agitation:</u> The injector introduces the ozone gas into the water stream as a fine dispersion of bubbles with a great interfacial surface area. The agitation created by the injector aggressively promotes continuous renewal of the gas and liquid interface.

# **References**

- Pontius, F.W. An Update Of The Federal Drinking Water Regs Journal AWWA February 1995 pages 48-58
- Nieminski, E. C., Ongerth, J. E.
   Removing Girardia And Cryptosporidium By Conventional Treatment and Direct Filtration
   Journal AWWA, September 1995
   pages 96-106
- 3: Ozone In Water Treatment, Application And Engineering AWWA Research Foundation, 1991, Lewis Publishers page 227
- 4: Finch, G. R., Black, E. K., Gyurek, L., Belosevic, M. Ozone Disinfection OF Girardia And Cryptosporidium AWWA Research Foundation and American Water Works Association
- 5: LeChevallier, M. W., Norton, W. D. Girardia And Cryptosporidium In Raw And Finished Water

Journal AWWA September 1995 pages 54-68

6: Price, M., CH2M Hill
 In Line Injection Improves Oxidation Efficiency
 Conference Proceedings IOA, Advances In the Application Of Ozone In Water And
 Waste Water Treatment, September 1994

waste water Treatment, September 1992

7: Bollyky Associates Inc.

"Study Of Ozone Mass Transfer Efficiency With The Mazzei Injector And Degassing Separator Using High Concentration Ozone" July 10, 1995.

- L. Joseph Bollyky
   The Mass Transfer of Ozone Into Water: Energy Requirements State-Of The-Art
   Ozone Science And Engineering Vol 3 181-210, 1981
- 9: CRC Handbook Of Chemistry And Physics, 58<sup>th</sup> Edition 1977-78
- 10: Ozone In Water Treatment, Application And Engineering AWWA Research Foundation, 1991, Lewis Publishers pages 112-116
- 11: Mazzei Injector Corporation Calculated From Data In Reference 10 Above
- H. Bader and J. Hoigne Determination Of Ozone In Water By The Indigo Method Ozone Science And Engineering Vol 4 169-170

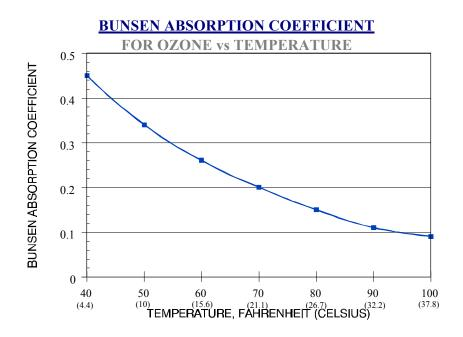


Figure 1 – Bunsen Absorption Coefficient

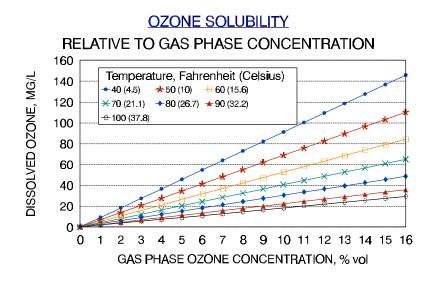


Figure 2 – Ozone Solubility

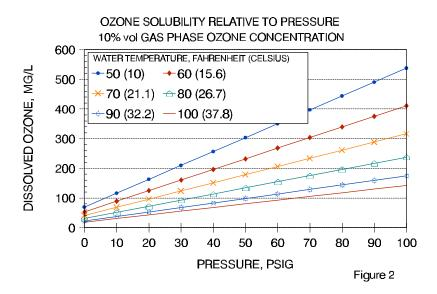


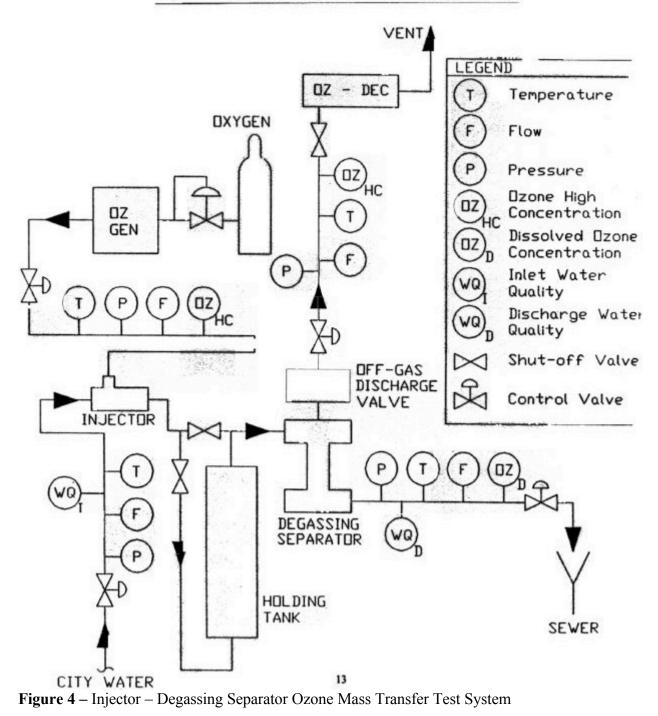
Figure 3 – Ozone Solubility Relative to Pressure

Typical Water Quality Data				
	Before	After		
Parameter	Ozone	Ozone		
рН	7.290	7.310		
			Mg/I	
Alkalinity	32.000	32.000	as CaCO3	
			mg/l	
Total Hardness	51.000	51.000	as CaCO3	
Iron	0.013	0.014	mg/l	
Manganese	0.000	0.000	mg/l	
Dissolved Oxygen	8.900	11.500	mg/l	
Chlorine	0.970	0.020	mg/l	
Total Organic Carbon	2.064	1.820	mg/I as C	

 Table 1 – Typical Water Quality Data

# Figure 4

# INJECTOR - DEGASSING SEPARATOR OZONE MASS TRANSFER TEST SYSTEM



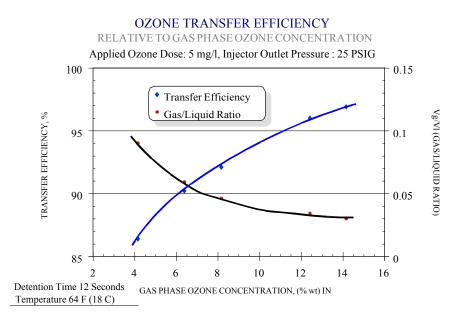


Figure 5 – Ozone Transfer Efficiency

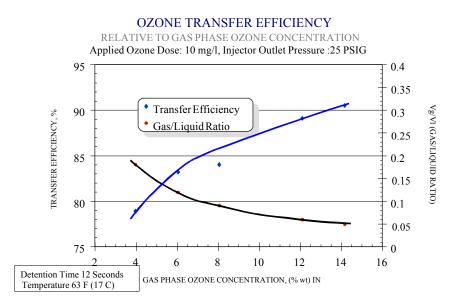


Figure 6 – Ozone Transfer Efficiency

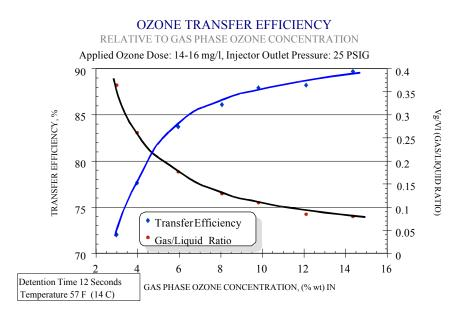


Figure 7 – Ozone Transfer Efficiency



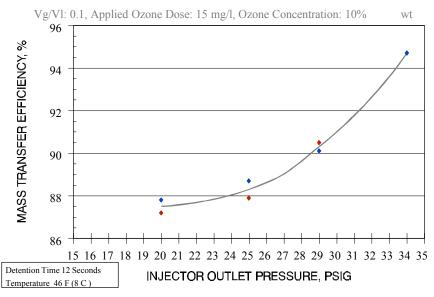


Figure 8 – Transfer Efficiency vs. Injector Outlet Pressure

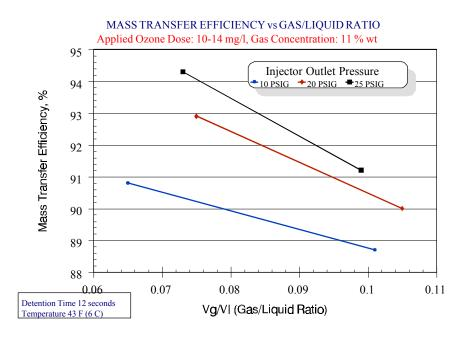


Figure 9 – Mass Transfer Efficiency vs. Gas/Liquid Ratio

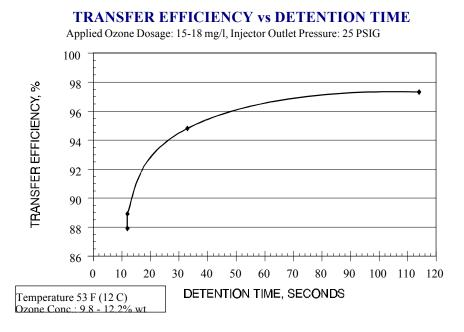


Figure 10 – Transfer Efficiency vs. Detention Time

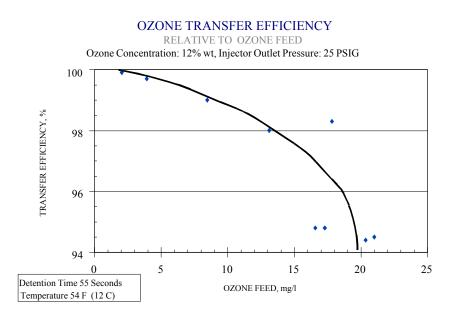


Figure 11 – Ozone Transfer Efficiency